# NEIGHBORHOOD RETAIL SECOND GENERATION

## FOR LEASE > PORTLAND, OR

ADDRESS 2805 SE Holgate Blvd | Portland, OR

AVAILABLE SPACE 1,200 SF


**RENTAL RATE** \$28.00 PSF/YR/NNN, plus utilities

**TRAFFIC COUNTS** Holgate Blvd - 15,042 ADT ('22) SE 28th Ave - 7,519 ADT ('22)

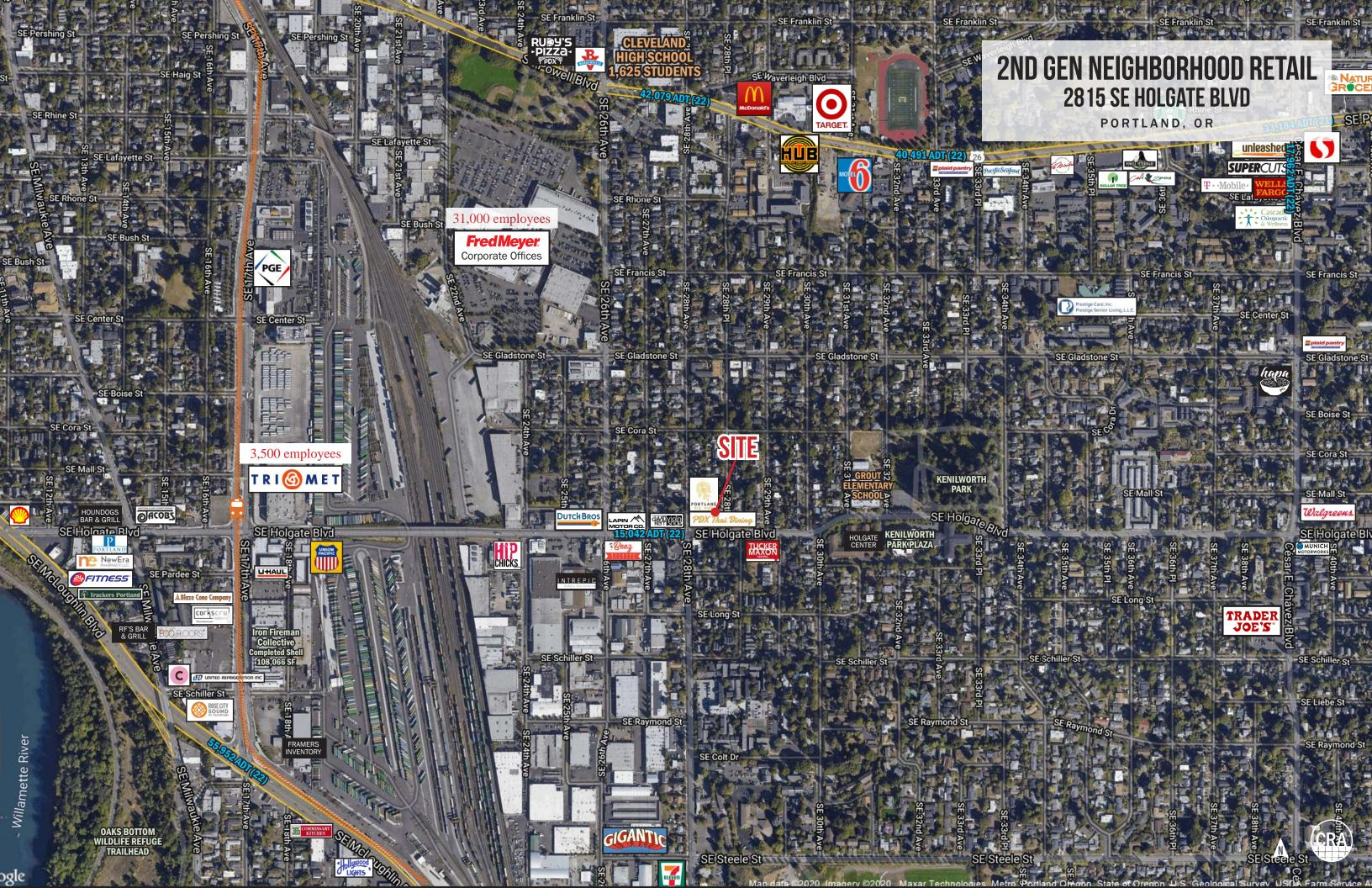
#### HIGHLIGHTS

- Excellent location for a local neighborhood retail business.
- Second generation retail with drive-up parking opportunities at a busy signalized corner in the heart of the Creston Kenilworth neighborhood.
- Proximal to the high income Reed College and Eastmoreland neighborhoods.





Ashley Heichelbech | ashley@cra-nw.com Kathleen Healy | kathleen@cra-nw.com 503.274.0211 www.cra-nw.com



## ILLUSTRATIVE RENDERING

## 2ND GEN NEIGHBORHOOD RETAIL 2805 SE HOLGATE BLVD

PORTLAND, OR



## 2ND GEN NEIGHBORHOOD RETAIL 2805 SE HOLGATE BLVD

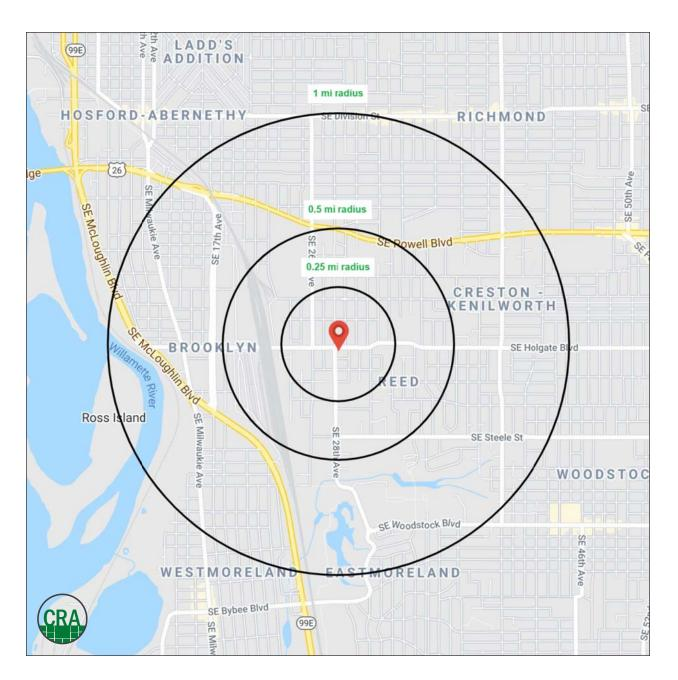
### DEMOGRAPHIC SUMMARY

PORTLAND, OR

Source: Regis – SitesUSA (2023)	1/4 MILE	1/2 MILE	1 MILE
Estimated Population 2023	2,106	5,588	22,926
Projected Population 2028	2,108	5,562	23,261
Average HH Income	\$98,439	\$103,261	\$118,490
Median Home Value	\$546,503	\$527,922	\$550,314
Daytime Demographics 16+	1,434	6,050	16,871
Some College or Higher	79.9%	78.7%	87.3%



**36** Median Age 1 MILE RADIUS



#### **Summary Profile**

2010-2020 Census, 2023 Estimates with 2028 Projections Calculated using Weighted Block Centroid from Block Groups



Lat/Lon: 45.4905/-122.6374

2805 SE Holgate Blvd	0.25 mi	0.5 mi	1 mi
Portland, OR 97202	radius	radius	radius
Population			
2023 Estimated Population	2,106	5,588	22,926
2028 Projected Population	2,108	5,562	23,261
2020 Census Population	2,162	5,642	23,119
2010 Census Population	2,078	5,309	21,237
Projected Annual Growth 2023 to 2028	-	-	0.3%
Historical Annual Growth 2010 to 2023	0.1%	0.4%	0.6%
2023 Median Age	36.1	36.3	36.1
Households			
2023 Estimated Households	1,084	2,686	10,580
2028 Projected Households	1,102	2,712	10,876
2020 Census Households	1,095	2,679	10,527
2010 Census Households	1,058	2,535	9,691
Projected Annual Growth 2023 to 2028	0.3%	0.2%	0.6%
Historical Annual Growth 2010 to 2023	0.2%	0.5%	0.7%
Race and Ethnicity			
2023 Estimated White	74.3%	73.5%	76.2%
2023 Estimated Black or African American	5.3%	4.9%	3.0%
2023 Estimated Asian or Pacific Islander	9.7%	10.8%	10.1%
2023 Estimated American Indian or Native Alaskan	0.6%	0.6%	0.5%
2023 Estimated Other Races	10.1%	10.2%	10.2%
2023 Estimated Hispanic	8.7%	8.7%	8.7%
Income			
2023 Estimated Average Household Income	\$98,439	\$103,261	\$118,490
2023 Estimated Median Household Income	\$78,135	\$80,837	\$90,815
2023 Estimated Per Capita Income	\$50,974	\$50,069	\$55,175
Education (Age 25+)			
2023 Estimated Elementary (Grade Level 0 to 8)	1.9%	3.0%	2.5%
2023 Estimated Some High School (Grade Level 9 to 11)	4.6%	4.8%	3.0%
2023 Estimated High School Graduate	13.5%	13.5%	10.2%
2023 Estimated Some College	21.8%	23.2%	21.8%
2023 Estimated Associates Degree Only	10.8%	7.6%	5.9%
2023 Estimated Bachelors Degree Only	26.2%	27.1%	33.1%
2023 Estimated Graduate Degree	21.1%	20.8%	23.5%
Business			
2023 Estimated Total Businesses	112	402	1,322
2023 Estimated Total Employees	976	4,634	10,726
2023 Estimated Employee Population per Business	8.7	11.5	8.1
2023 Estimated Residential Population per Business	18.9	13.9	17.3

©2023, Sites USA, Chandler, Arizona, 480-491-1112 Demographic Source: Applied Geographic Solutions 4/2023, TIGER Geography - RS1

This report was produced using data from private and government sources deemed to be reliable. The information herein is provided without representation or warranty.

For more information, please contact:

ASHLEY HEICHELBECH 503.490.7212 | ashley@cra-nw.com KATHLEEN HEALY 503.880.3033 | kathleen@cra-nw.com

KNOWLEDGE

RELATIONSHIPS

EXPERIENCE



15350 SW Sequoia Pkwy, Suite 198 • Portland, Oregon 97224
www.cra-nw.com 503.274.0211

The information herein has been obtained from sources we deem reliable. We do not, however, guarantee its accuracy. All information should be verified prior to purchase/leasing. View the Real Estate Agency Pamphlet by visiting our website, <u>www.cra-nw.com/home/agency-disclosure.html</u>. CRA PRINTS WITH 30% POST-CONSUMER, RECYCLED-CONTENT MATERIAL.